Meals on Wheels

Volunteer Portal Guide

https://portal.cvillemeals.org/

Welcome to the Meals on Wheels Portal



Login

reset password

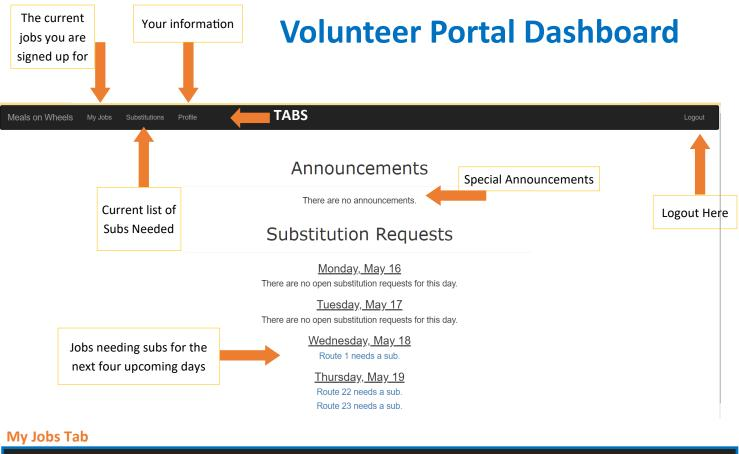
Table of Contents

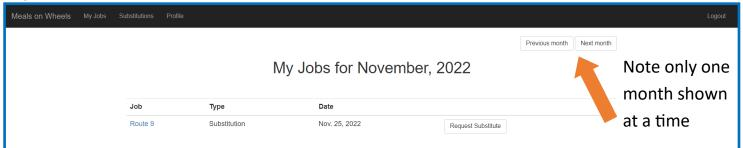
Volunteer Portal Dashboard—Page 2

Reset Password—Page 3-4


Signing up to Volunteer — Page 5-6

Requesting a Sub —Page 7





Profile Tab



You can keep us up-to-date with your current information.

If you are wanting to change your email, please email volunteer@cvillemeals.org with your new email address to add.

RESET PASSWORD

Meals on Wheels Staff does not have access to your password. If you do not recall your password, then simply follow these steps to reset.

1 Go to www.portal.cvillemeals.org
or visit our website at www.cvillemeals.org and look under the 'Take Action' tab for portal link



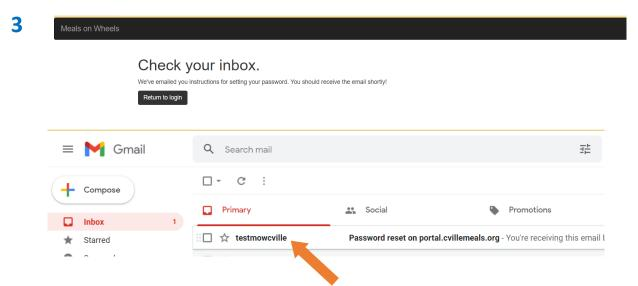
Forgot your password?

Enter your email address below, and we'll email instructions for setting a new one.

Email*

Type in the email address used to set up the account.

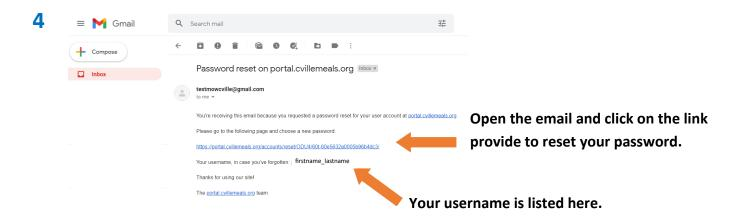
If unsure, email the volunteer manager
at volunteer@cvillemeails.org

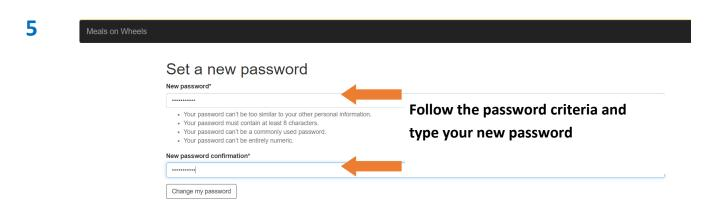


Check your email account's Inbox.

It also may be sent to your spam/junk folder.

It is from 'testmowcville' with 'Password reset' in subject line.






Meals on Wheels

Password reset complete!

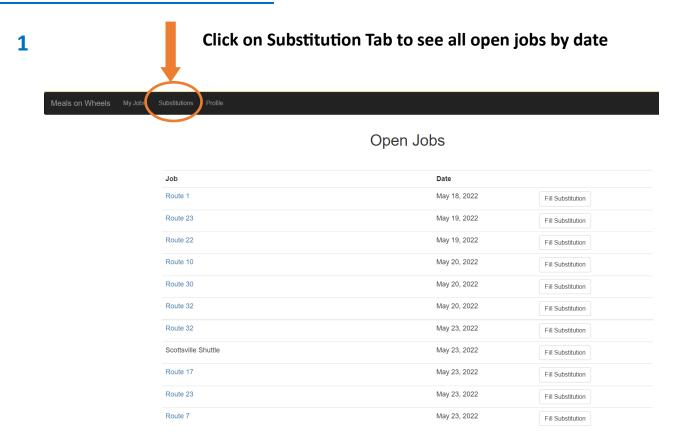
Very non-proceed that been set.

Go to Login Page

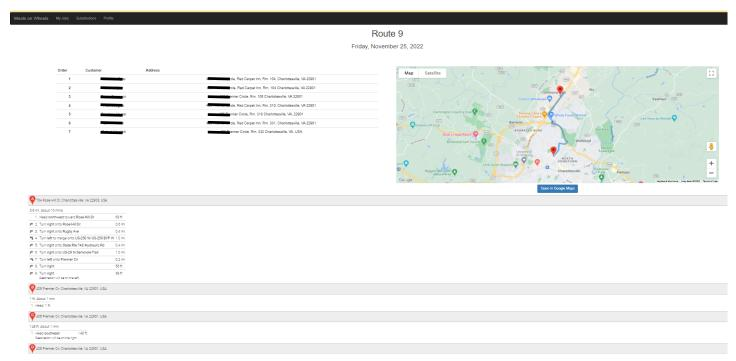
And now you have changed your password and you can return to the login page to log into the portal.



SIGNING UP TO VOLUNTEER

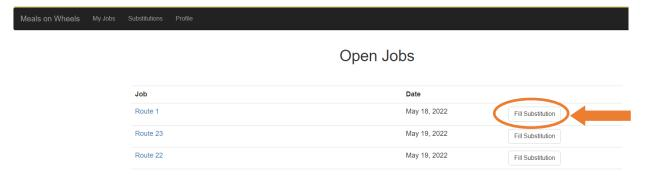


Click on the Route to see specific details about that route for that day.
It will list all clients, addresses, a map of the stops and a turn-by-turn list of instructions.



Please note that the route sheet provided with the meals to deliver does NOT include this map or turn-by-turn instructions. The route sheet only list the names and addresses of the clients. You may print this ahead of time should you wish to have a map and tun-by-turn instructions for the route.

Once you chose the route you would like to sub for, click 'Fill Substitution'



Click 'OK' to confirm 4 Route 9 portal.cvillemeals.org says Fill Substitution Are you sure you want to take this job? Cold Packer (9 AM - 10 AM) Fill Substitution Fill Substitution Cold Packer (9 AM - 10 AM) Sept. 5, 2022 Fill Substitution Route 22 Sept. 26, 2022 Fill Substitution Cold Packer (9 AM - 10 AM) Oct. 14, 2022 Fill Substitution

Click on 'My Jobs' tab to see all jobs you are assigned to.

NOTE: The month tab at top right. You can only view one month at a time.

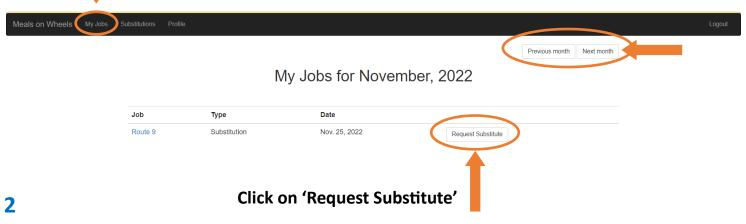
5

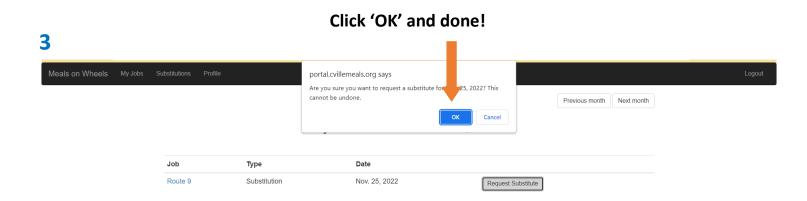


REQUESTING A SUB

Click on 'My Jobs' tab to see all jobs you are assigned to.

NOTE: The month tab at top right. You can only view one month at a time.





4

Click on 'My Jobs' tab and go to correct month to verify that no longer there.

